
Communications & Power Industries Coaxial Magnetron



FFATURES:

- Frequency 2.7 2.9 GHz
- Peak power output 500 kW
- Duty cycle .0083
- Anode voltage 31 kV
- Anode current 39 amps
- Pulse width 1.0 microseconds
- Heater 10 volts @ 19 amps
- Air cooled
- Mechanically tunable

BENEFITS:

- Long life
- Exceptional frequency stability

APPLICATIONS:

- Air traffic control radars
- Weather radars



CPI S-Band 500 kW Coaxial Magnetron: VMS1637

Electrical Specifications

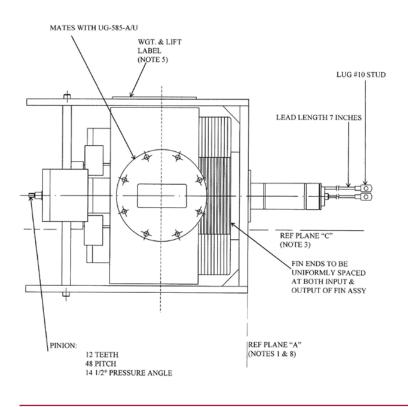
<u> </u>	<u> </u>
Frequency	2.7 – 2.9 GHz
Peak Power Output	500 kW
Average Power Output	1.1 kW
Pulse Voltage	30.0 – 34.0 kV
Peak Anode Current	45 A
Average Anode Current	32.3 mA
Pulse Width	1.0 μS
Duty Cycle	0.0083
Maximum Filament Voltage	11 V
Maximum Filament Current	54 A
Minimum Warm-Up Time	480 S
Maximum Load VSWR	1.5:1

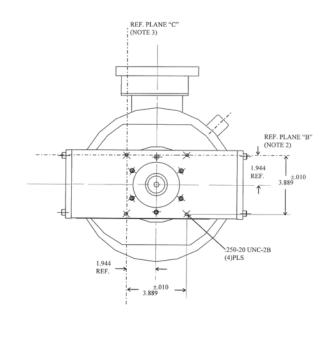
Mechanical and Environmental **Specifications**

Cooling	Forced air
Maximum Body Temperature	65°C
Mounting Position	Any
Support	Mounting flange
Coupling	Mates with UG585A/U flange
Tuning	110 turns
Weight	95 lbs. (43.09 kg)

With a history of producing high quality products, we can help you with your magnetron.

Contact us at BMDMarketing@cpii.com or call us at +1 978-922-6000.







Beverly Microwave Division

150 Sohier Road Beverly, Massachusetts web USA 01915

tel +1 978-922-6000
email BMDMarketing@cpii.com
fax +1 978-922-8914

For more detailed information, please refer to the corresponding CPI technical description if one has been published, or contact CPI. Specifications may change without notice as a result of additional data or product refinement. Please contact CPI before using this information for system design. www.cpii.com

©2020 Communications & Power Industries LLC. Company proprietary: use and reproduction is strictly prohibited without written authorization from CPI.